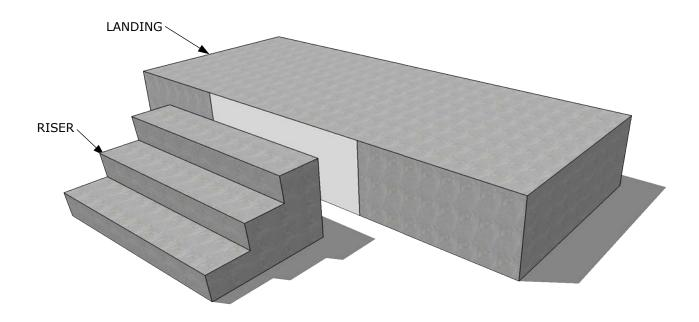


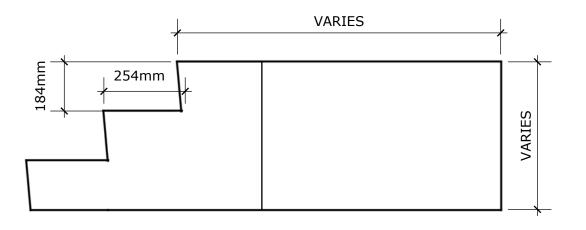
Custom Deck Universal

Step & Deck are made to order separatley

Landing size is measured Area = (LxW)

All steps are manufactured to order to a maximum of 6 risers





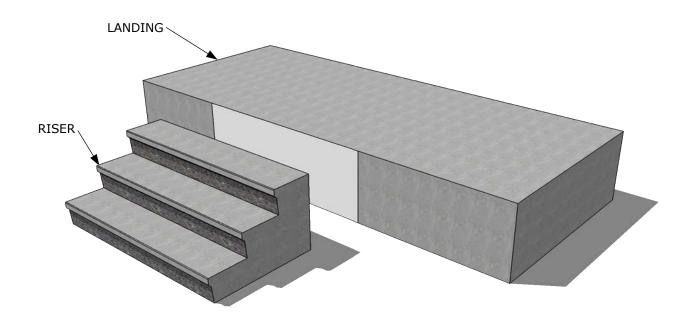


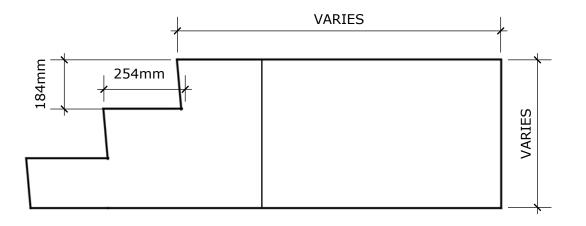
Custom Deck Bullnose

Step & Deck are made to order separatley

Landing size is measured Area = (LxW)

All steps are manufactured to order to a maximum of 6 risers







Custom Deck Exposed Aggregate

Step & Deck are made to order separatley

Landing size is measured Area = (LxW)

All steps are manufactured to order to a maximum of 6 risers

